## 系列 SERIES PU on Cast Iron Core (Yellow)



## Wheel FeaturesTread Material:PUCore Material:Cast IronBearing:Ball/Tapered BearingTemperature:-25°C~60°CRunning Speed:4km/h


Note: Use beyond temperature range or beyond the recommended speed may shorten product life or even damage the product.

- Precision conical bearing, high load bearing, flexible rotation
- 🤣 Polyurethane on casting iron core,high load capacity,water resistance,low tempreture endurable
- 💎 Environmental protection,quiet,effectively protect the floor
- Painted, anti-rust and anti-corrosion

**40B** 

Not oil-proof,oils may accelerate aging of the wheel



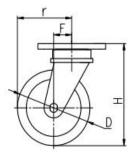


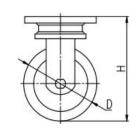
Bracket Features

- 🐼 Easy to operate,convenient to release the brake
- 💎 Plane bearing,high load capacity,impact resistance and flexible steering
- 💎 Radial conical bearing,high load capacity and impact resistance
- Single-piece forged base,fully welded,impact resistance and high load capacity
- 💎 Thickened top plate,resistant to compress.Thickened bracket wings,improved load performance.

🎸 Powder spray treatment,superior anti-rust and anti-corrosion performance,salt spray test over 72 hours

Parameter	53	$\frown$	Π				R
(mm)	KG		[]		()	J	T
Wheel Size	Capacity	Wheel Dia.	Wheel Width	Total Height	Offset	Swivel Radius	Swivel Radius
6"	1800 kg	150	64	205	60	135	270
8"	2200 kg	200	64	255	60	160	270
10"	3000 kg	250	80	350	75	200	298
12"	3500 kg	300	80	405	75	225	/





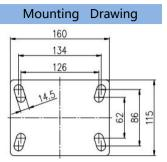
[English]

40B\_PUCBB\_EN



## PU on Cast Iron Core (Yellow)

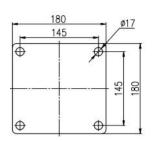




系列 SERIES

**40B** 

6"-8"Plate Swivel/Brake/Fixed

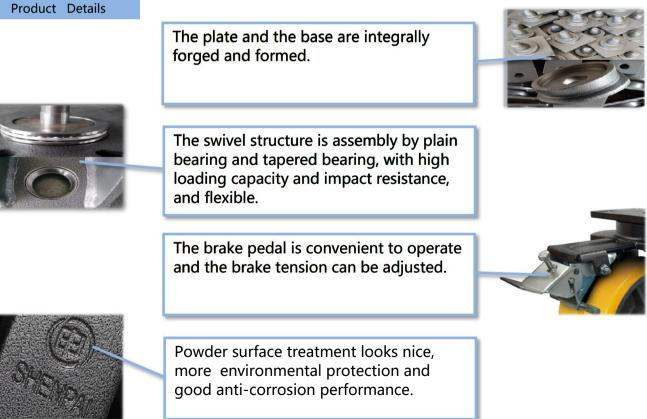


10"-12"Plate Swivel/Brake

-	245 210		ø <u>17</u>
¢		ø	80
ф.		0	18

10"-12"Plate Fixed

Product ID			
Product Images			
Wheel Size	Plate swivel	Plate fixed	Plate swivel brake
6"	40B01-1160	40B02-1160	40B22-1160
8"	40B03-1161	40B04-1161	40B23-1161
10"	40B05-1162	40B06-1162	40B24-1162
12"	40B19-1163	40B20-1163	/



[English]

